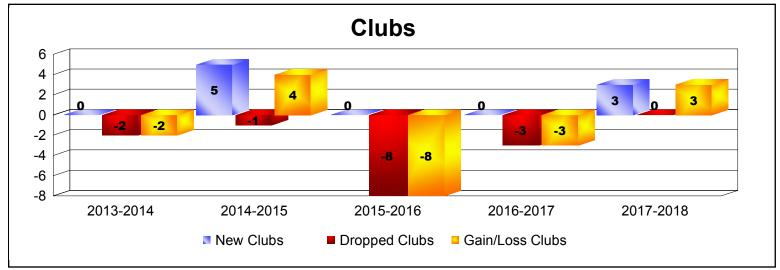
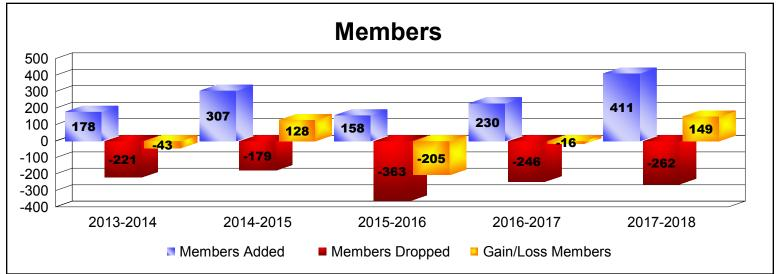
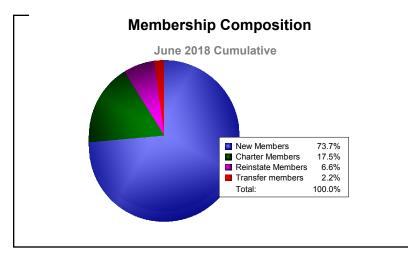
District LC 12

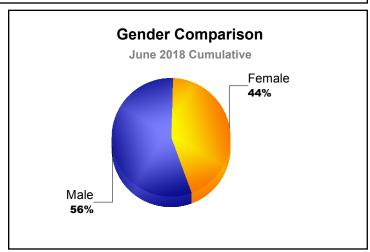
As of June 2018 Cumulative

Year	New Clubs	Dropped Clubs	Gain/ Loss Clubs	New Members	Charter Members	Reinstate Members	Transfer Members	Total Member Added	Total Members Dropped	Gain/ Loss Members
2013-2014	0	-2	-2	167	0	9	2	178	-221	-43
2014-2015	5	-1	4	180	120	5	2	307	-179	128
2015-2016	0	-8	-8	144	3	3	8	158	-363	-205
2016-2017	0	-3	-3	190	8	30	2	230	-246	-16
2017-2018	3	0	3	303	72	27	9	411	-262	149
Average	2	-3	-1	197	41	15	5	257	-254	3









MBR0065 Page 1 of 1 8/27/2018 9:24:07AM